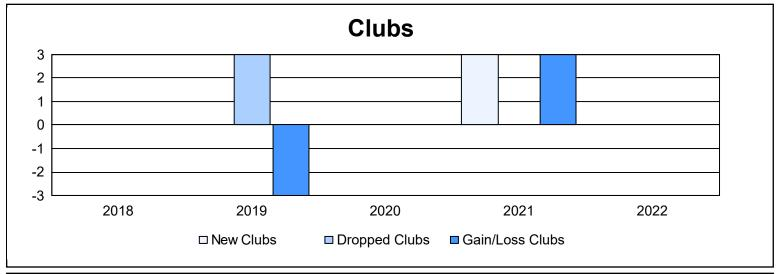
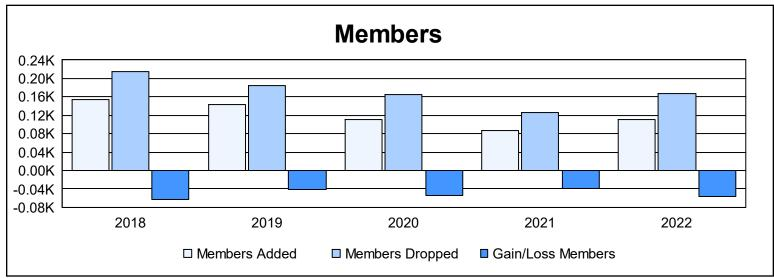
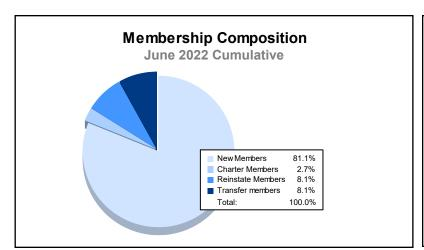
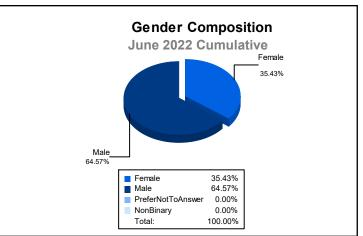
District A 16 As of June 2022 Cumulative

Year	New Clubs	Dropped Clubs	Gain/ Loss Clubs	New Members	Charter Members	Reinstate Members	Transfer Members	Total Member Added	Total Members Dropped	Gain/ Loss Members
2017-2018	0	0	0	128	7	4	15	154	216	-62
2018-2019	0	3	-3	115	3	5	20	143	184	-41
2019-2020	0	0	0	89	1	8	12	110	165	-55
2020-2021	3	0	3	42	27	13	4	86	126	-40
2021-2022	0	0	0	90	3	9	9	111	167	-56
Average	1	1	0	93	8	8	12	121	172	-51









MBR0065 Page 2 of 2 3/8/2023 9:27:07AM